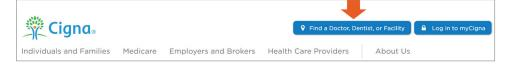
FINDING A PROVIDER IN OUR ONLINE DIRECTORY



Southern California Plans

Search our directory to find providers using this step-by-step guide before you enroll.

STEP 1 - Go to **Cigna.com** and select **Find a Doctor, Dentist, or Facility** at the top of the page.



STEP 2 - Under How are you covered? Select **Employer or School**.

How are you Covered?







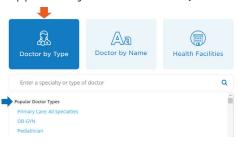
STEP 3 - Enter the **Address, City, or Zip** of the doctor, dentist or facility.

Find a Doctor, Dentist, or Facility in



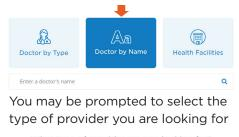
To search **Doctor by Type**

STEP 4 – Select **Doctor by Type** and enter a specialty or type of doctor. (A drop-down of selections will appear for your convenience.)




To search **Doctor by Name**

STEP 4 - Select **Doctor by Name** and enter the doctor's name in the search field.



What type of provider are you looking for?





To search by Facility Location

STEP 4 – Select **Health Facilities** and enter the health care facility name or type you are looking for. (A drop-down of selections will appear for your convenience.)



Together, all the way.



STEP 5 - Choose Continue as guest; be sure not to select "Continue without a plan," if prompted, since different plans might have different in-network providers. Your search results will appear.



STEP 6 - Select the plan of your choosing based on your employer plan offering. Check with your employer or Cigna Engagement Advisor to confirm the plan(s) you are offered.

For the Southern California Select HMO plan - you and each member on the plan have the option to choose a primary care physician (PCP) from any one of the five provider groups in the Southern California Select Network: Hoaq (Orange County), Optum (Los Angeles County), PrimeCare (Riverside and San Bernardino Counties), Providence St. Joseph Health (Orange County) or Scripps Health (San Diego County).* Your PCP selection determines the provider group with which you are aligned. Each covered plan member can select a different PCP with any of the five provider groups. Once a PCP is selected, you should receive care from the provider group with which your PCP is aligned. Generally, your PCP will refer you to providers within the physician network that they are aligned to.** When needed, your PCP may refer you to other in-network specialists or facilities at another physician network within the larger network. If you choose to see a physician or facility outside of the network, your care will be considered out-of-network and will not be covered except in the case of emergency or urgent care services.***

Cigna SureFit®, Cigna SureFit® HDHP Cigna SureFit Southern California HMO, HMO POS, Network, Network POS Southern California HMO, Network Southern California Select (Hoag, Optum, PrimeCare, Providence, Scripps Health) LocalPlus, LocalPlus HDHP, LocalPlus IN, LocalPlus IN HDHP OAP, OAP HDHP, OAPIN, OAPIN HDHP Open Access Plus, Open Access Plus Tiered

Please Select a Plan

PPO, PPO HDHP, EPO, EPO HDHP PPO, PPO Tiered

STEP 7 - Select a provider from the list displayed. Here, you will also find the Medical Group associated with the provider and can select See affiliated doctors.

If you're enrolling for the first time, take note of the PCP ID # (including any zeros); you will want to identify this when you enroll. For some plans, a PCP selection is required. If you do not identify a PCP while enrolling, one will be auto-assigned to you. You can change your PCP by calling Cigna customer service 24/7/365 at 800.244.6224. See additional details below.

Scroll down to find the PCP ID.





Open Access Plus, Open Access Plus Tiered with CareLink

You can select Change Plan to search by a different plan type.

63 In-Network results for Primary Care: All Specialties near San Diego, CA Medical Plan: Southern California Select (Hoag, Optum, PrimeCare, Providence, Scripps Health) Change Plan



PCP change criteria – Your PCP change for the Southern California plan (network HMO) and Southern California Select plan will take effect as outlined below. Example provided with a plan start date of 1/1/2022.

If you call: Before your plan start date	Any time before your plan start date	Your PCP change will take effect by your plan start date
	Example: Call 10/15/21—12/31/21	The change takes effect 1/1/2022
If you call: After your plan start date	Before the 15th of the month	Your PCP change will take effect the first day of the following month
	Example: Call 1/1/22—1/14/22	The change takes effect 2/1/2022
	On or after the 15th of the month	Your PCP change will take effect the first day of the second month
	Example: Call 1/15/22—1/31/22	The change takes effect 3/1/2022

Questions? Call Cigna customer service at 800.244.6224.



*Plans may be limited geographically. Providers are located throughout the majority of the counties. Not all providers may be in the Southern California Select Network. Please access the Cigna provider directory on Cigna.com or call 800.244.6224. **Specific providers such as OB/GYNs and behavioral providers can be seen without a referral. See your plan documents for details or call 800.244.6224. ***Eligible out-of-network emergency and urgent care services (as defined in the plan documents) are covered at the in-network benefit level.

The providers and facilities that participate in the Cigna network are independent practitioners solely responsible for the treatment provided to their patients. They are not agents of Cigna. Product availability may vary by location and plan type and is subject to change. All group health insurance policies and health benefit plans contain exclusions and limitations. For costs and details of coverage, review your plan documents or contact a Cigna representative.

All Cigna products and services are provided exclusively by or through operating subsidiaries of Cigna Corporation, including Cigna Health and Life Insurance Company and HMO or service company subsidiaries of Cigna Health Corporation, including Cigna HealthCare of California, Inc.